







MEASURING THE IMPACT OF COVID-19 ON THE MENA REGION: LABOUR MARKET,

FIRMS AND HOUSEHOLDS

Prepared By: Dr. Caroline Krafft

Date: June 2, 2022





# **Morocco COVID-19 Country Case Study**

By Caroline Krafft, Mohamed Ali Marouani, and Ragui Assaad

With Ruby Cheung, Ava LaPlante, Ilhaan Omar, and Sarah Wahby







### Morocco: COVID-19 and Labour Market Context



- Morocco undertook relatively stringent lockdown and closure measures in response to the COVID-19 pandemic
  - More stringent than the rest of the North Africa region and the world
- Although, at times, cases and deaths were below regional and global averages, large waves occurred in late 2020 and then with the delta variant in mid-2021
  - A substantial vaccination campaign will hopefully help reduce cases going forward
- Morocco's recession in 2020 was more severe than the world economy and Middle East and North Africa contractions
  - In part due to stringent closures, but also due to the country's exposure to global value chains and tourism, as well as drought

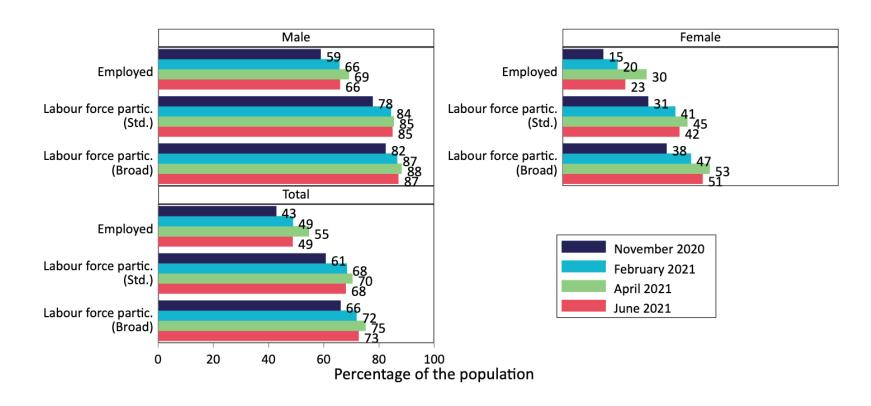




### Labour force participation and employment rates recovered through April 2021, but decreased again in June 2021



Labour force participation rates (standard and broad) and employment-to-population ratio (percentages), by sex and wave



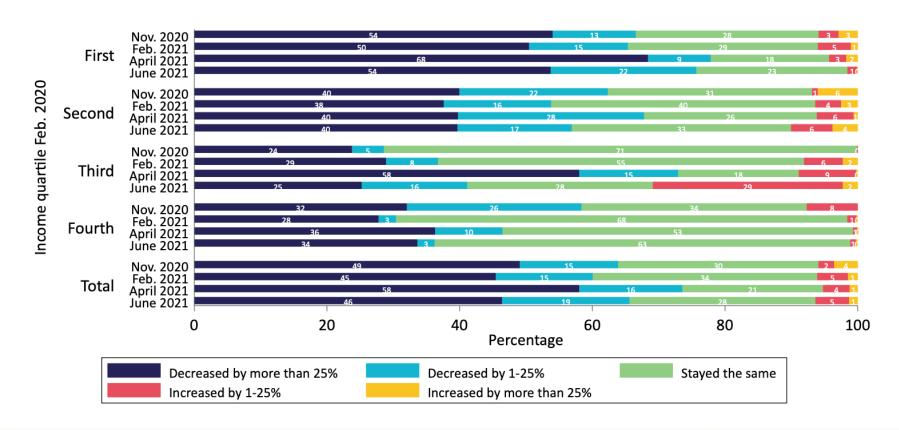




## Households continue to report substantial decreases in income, particularly households that were poor pre-pandemic



Changes in household income from February 2020 to wave (percentage of households), by income quartile in February 2020 and wave



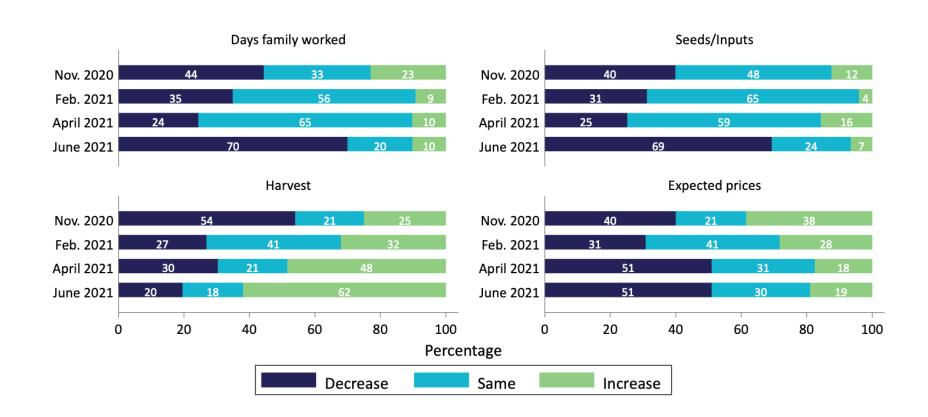




## Farmers have struggled, but expectations for harvest have improved



#### Farmers' experiences compared to the 2019 season (percentages), by wave



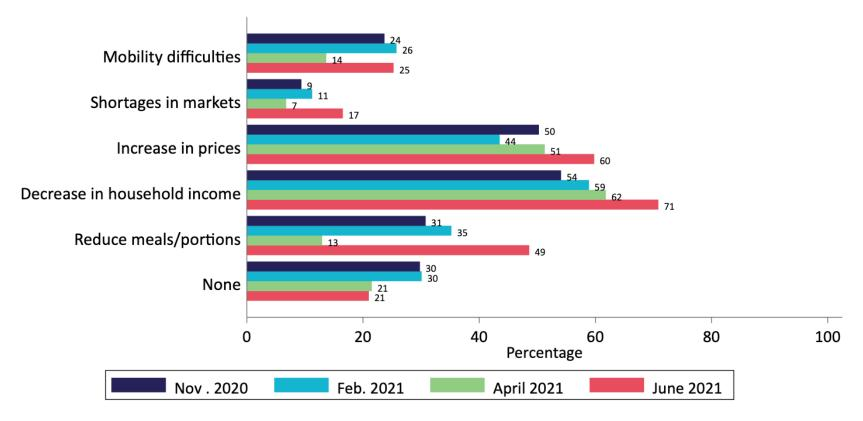




#### Food insecurity has increasingly affected households



#### Household food insecurity (percentage of households), by wave



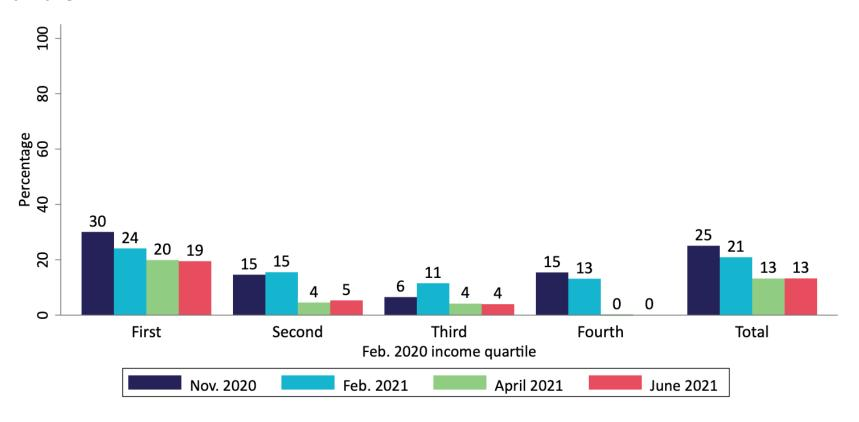




## Receipt of social assistance has declined over time, but become increasingly well-targeted



Receiving government assistance (percentage of households), by February 2020 income quartile and wave



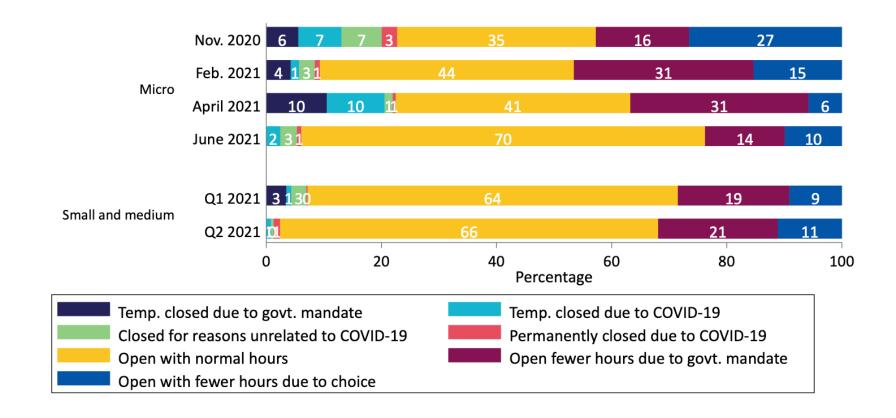




## Enterprises are increasingly open with normal hours, but a substantial share still have reduced hours



#### Operational status of enterprises (percentage), by size and wave



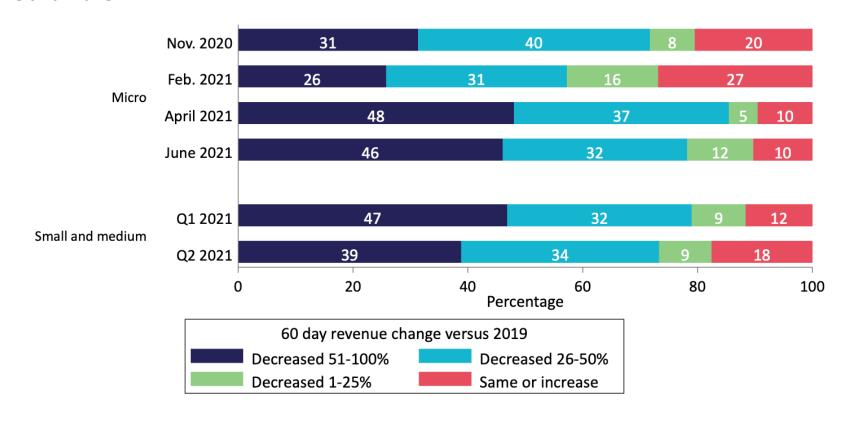




#### Enterprises report consistently depressed revenues



Revenue changes of enterprises, past 60 days compared to same season in 2019 (percentage), by size and wave



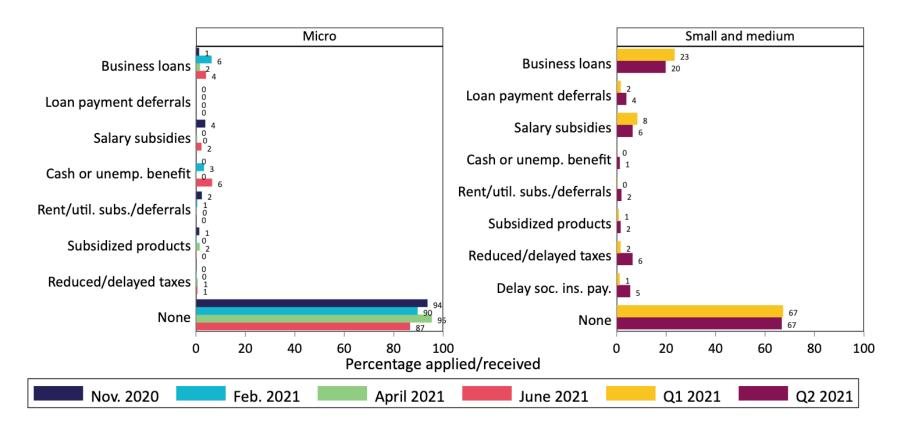




### Few microenterprises, some small and medium enterprises received government support, primarily loans



#### Government programs received or applied for (percentage), by size and wave







#### Key takeaways



- After recovering somewhat in February and April 2021, relative to November 2020, labour market indicators worsened again in June 2021
- For household income, April 2021 was worse than either February 2021 or June 2021, and even worse than November 2020
- Farmers and other self-employed individuals experienced the largest declines in incomes, followed by informal wage workers
- A minority of households received some form of government assistance during the COVID-19 pandemic
  - The reach of this assistance was highest in November 2020 and declined steadily since then, but became better-targeted
- 90 per cent of micro enterprises and 82 per cent of small and medium enterprises reported decreased revenues in the second quarter of 2021 compared to the same period in 2019.
  - The vast majority of micro firms and two-thirds of small and medium firms were not able to access any government support policies.





Thank you for your attention!



Questions?!



